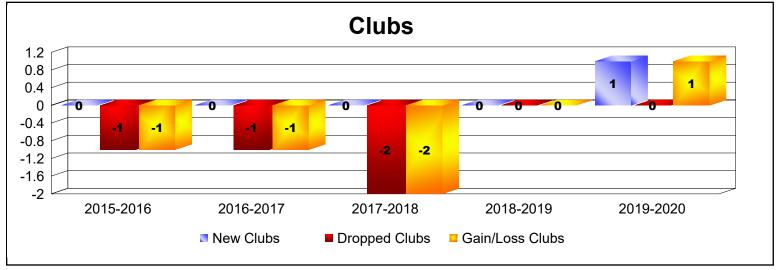
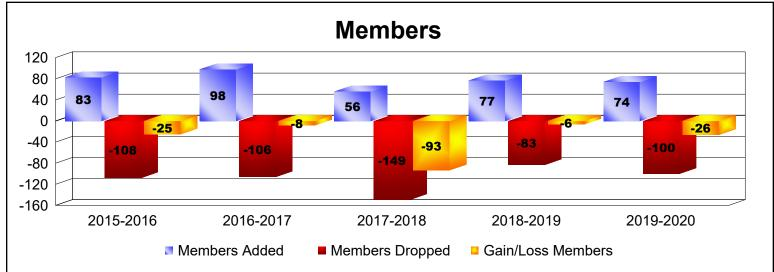
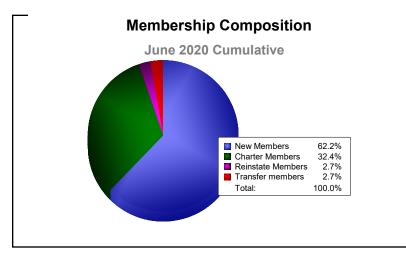
District 8 L

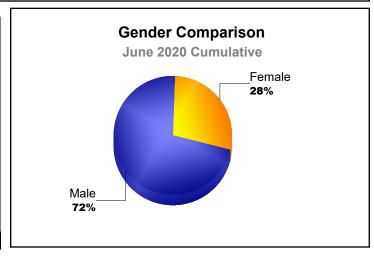
As of June 2020 Cumulative

Year	New Clubs	Dropped Clubs	Gain/ Loss Clubs	New Members	Charter Members	Reinstate Members	Transfer Members	Total Member Added	Total Members Dropped	Gain/ Loss Members
2015-2016	0	-1	-1	78	1	2	2	83	-108	-25
2016-2017	0	-1	-1	89	0	3	6	98	-106	-8
2017-2018	0	-2	-2	49	0	3	4	56	-149	-93
2018-2019	0	0	0	75	0	1	1	77	-83	-6
2019-2020	1	0	1	46	24	2	2	74	-100	-26
Average	0	-1	-1	67	5	2	3	78	-109	-32









MBR0065 Page 1 of 1 7/7/2020 3:49:03AM